Factors Influencing the Duration of Road Construction Projects in Sri Lanka

Yasas L. Pathiranage and Rangika U. Halwatura

Abstract: This study attempts to reveal the factors influencing the duration of road construction projects in Sri Lanka, and to identify how delays can be mitigated. The emphasis here is limited to study the Contractor's point of view. The main concern of the study is to identify the nature of the population (Road projects in Sri Lanka) using Statistical Inference. The other focusing areas are to identify Main Causes of Delay & Delay Diversification, and Delay Mitigation. This study defines the Percentage Delay parameter and the Relative Significance Index (RSI) model, which are the new concepts introduced by the author this study.

The preliminary data for this research have been collected through a literature review and a questionnaire survey targeted at local contractors of Road Construction. The collected data yields a high reliability coefficient, which is 90%.

This study reveals that the local road construction projects experience 56 % - 88 % of average time overrun compared to the original (planned) project duration. The findings further illustrate that the financial problems of the Owner as well as of the Contractor, is the most influencing factor causing delays in road construction projects in Sri Lanka.

Keywords: Percentage Delay, Relative Significance Index (RSI), Statistical Inference

1. Introduction

The time duration of construction projects right from inception to completion is assumed to be of great importance in the construction industry. Further, in many instances it is most cost-effective to complete a project within the shortest possible time [8] [13].

Delays happen in most construction projects, whether simple or complex. Construction delay could be defined as the time overrun either beyond the contract date or beyond the date that the parties agreed upon for delivery of a project [13].

There is a wide range of views on the causes of time delays for engineering and construction projects. Some are attributed to a single party, others can be ascribed to several quarters, and many relate more to systemic faults or deficiencies rather than to a group or groups [9].

Manavazhia and Adhikarib [11] have conducted a survey to investigate material and equipment procurement delays in highway projects in Nepal. Delay in the delivery of materials and equipment to construction sites is often a contributory cause to cost overruns in construction projects in developing countries. An assessment of the causes of the delays and the magnitude of their impact on project costs were also made. The survey method was used in conducting this research involving 22 highway projects. The main causes of material and equipment procurement delays were found to be (in rank order) organizational weaknesses, suppliers' defaults, governmental regulations and transportation delays. However, the actual impact of these delays on project costs was found to be on average, only about 0.5% of the total budgeted cost of the projects. In the case of materials, delays in the supply of aggregates and equipment were found to occur most frequently.

Noulmanee et al. [12] have investigated causes of delays in highway construction in Thailand and concluded that delays can be caused by all parties involved in projects; however, main causes come from inadequacy of subcontractors, organization that lacks of sufficient

Eng. Y. L. Pathiranage, BSc Eng (Hons), MSc CPM, DCSE, GICE (UK), Aff.M.ASCE, AMIE (Sri Lanka). Civil Engineer, Project Management Consultant, and Visiting Lecturer in Civil Engineering.

Eng. (Dr.) R. U. Halwatura, BSc Eng (Hons), PhD, AMIE (Sri Lanka). Senior Lecturer, Department of Civil Engineering, University of Moratuwa. resources, incomplete and unclear drawings and deficiencies between consultants and contractors. The study suggested that delay can be minimized by discussions that lead to understanding.

Hancher and Rowings [9] provided a concise summary of the methodologies used by transportation agencies to establish the contract duration used for highway construction projects, and also provide a schedule guide for field engineers during construction

Ahmed et al. [7] and Alaghbari [1] have identified the following possible factors causing delays in construction projects:

(1) Contractor's responsibility:

Delay in delivery of materials to site; Shortage of materials on site; Construction mistakes and defective work; Poor skills and experience of labour; Shortage of site labour; Low productivity of labour; Financial problems; Coordination problems with others: Lack of subcontractor's skills; Lack of site contractor's staff; Poor site management; and Equipments and tool shortage on site.

(2) Consultant's responsibility:

Absence of consultant's site staff; Lack of experience on the part of the consultant; Lack of experience on the part of the consultant's site staff; (managerial and supervisory personnel); Delayed and slow supervision in making decisions; Incomplete documents; and Slowness in giving instructions.

(3) Owner's responsibility:

Lack of working knowledge; Slowness in making decisions; Lack of coordination with contractors; Contract modifications (replacement and addition of new work to the project and change in specifications); Financial problems (delayed payments, financial difficulties, and economic problems).

(4) External factors:

Lack of materials on the market; Lack of equipment and tools on the market; Poor weather conditions; Poor site conditions (location, ground, etc.); Poor economic conditions (currency, inflation rate, etc.); Changes in laws and regulations; Transportation delays; External work due to public agencies (roads, utilities and public services).

Most of road construction projects in Sri Lanka experience larger delays, and hence it adversely affects the economy in many ways. Further, this has been identified as a socio-economic problem, and therefore an urgent rectification is required.

This study attempts to reveal the factors influencing the duration of road construction projects in Sri Lanka, and to identify how delays can be mitigated. Further, a prediction about the nature of the population (Road projects in Sri Lanka) is done through analysis of a random sample. The emphasis here is limited to the Contractor's point of view. As the data collection is done via a questionnaire survey, the accuracy of the findings and as well as the analysis merely would depend on the quality of the responses.

The preliminary data for this research were collected through a literature review and a questionnaire survey targeted at local contractors of road construction.

The main objectives of this study are to:

- Identify the nature of the Population (Road projects in Sri Lanka) using Statistical Inference
- Identify the Main Causes of Delay & Delay Diversification
- Identify the ways of Delay Mitigation

2. Methodology of Study

The impacts and causes of project delays were first examined and identified through a relevant international literature review and by conducting a pilot study that sought advice from experienced highway construction practitioners (specialists) in Sri Lanka. The basic purpose of the pilot study was to verify the completeness of the questionnaire in capturing the factors relevant to Sri Lankan situation.

A questionnaire was developed based on Ahmed et al. [7] and Alaghbari [1] to assess the perceptions of contractors on the *Percentage Delay* and the *Relative Significance Index* of factors influencing the duration of road construction projects in Sri Lanka. All the practitioners (specialists) agreed that the questionnaire, which based on Ahmed et al. [7] and Alaghbari [1], was sufficient to capture the causes of delays in Sri Lankan road construction sector.

The questionnaire was divided into three parts. The first part requested Background Information about the respondents. The second part of the questionnaire captured the Project Information in order to estimate the Percentage Delay. The third part of the questionnaire focused on Causes of Road Construction Delay. The respondents were asked to indicate their response based on 31 well-recognized construction delay factors (causes of delay), These causes were categorized into the four major groups of Contractor's responsibility, Consultant's responsibility, Owner's responsibility, and External factors.

2.1 Justification of Sample Size and Reliability of Data

As per the *Central Limit Theorem*, when the *Sample Size* approaches 30, the *Distribution of Sample Mean* is approximately *Normal* in spite of the *Distribution of Population* [2] [3] [4] [6] [14]. Therefore, in this study a *Random Sample* of 30 *projects* has been considered for the analysis in order to predict the nature of the *Population* (Confidence Interval for Population Mean).

The reliability of a measure illustrates its stability and consistency, which assists in evaluating the "goodness" of a measure. The reliability coefficient obtained with the repetition of an identical measure on a second occasion is called test-retest reliability [5]. The reliability and stability of the measure would increase with a greater reliability coefficient. In regard, the same set of blanked this questionnaires were resent with a self stamped return envelope to 6 respondents (20%) who had completed and returned their questionnaire previously, in order to test the reliability. Α total of 5 completed questionnaires were eventually received in the resending process. After crosschecking the results, 90% of the answers were the same as in the previous survey, thus yielding a high reliability coefficient (90%). The data, therefore, were considered to be reliable. It is also noted that the *demographic statistics* about the respondents (Table 1) suggest sufficient exposure to make the information acquired reliable, and thus the opinions are

thought to reflect the real situation in the prevailing context of the road construction projects in Sri Lanka.

2.2 Percentage Delay

In this study, we introduce a new parameter called *Percentage Delay* (d_i) as a *parameter of the Magnitude of Delay*, which yields from the equation,

$$d_i = \frac{t_{\text{Actually Elapsed}} - t_{\text{Planned}}}{t_{\text{Planned}}} \qquad \dots (1)$$

Where,

 $t_{\text{Actually Elapsed}}$ = Actual Time Elapsed for the Completion

 $t_{Planned}$ = Planned Project Duration

 d_i is a measure of actual impact of the delay with respect to the time for a particular project. Further, in practical perspective, d_i is the time overrun compared to the original (planned) project duration.

In this study, a random sample of 30 projects has been examined and then the *Statistical Inference* is used to predict the nature of the Population (Road Construction Projects in Sri Lanka).

2.3 Confidence Interval for Population Mean of Percentage Delay

As per the Central Limit Theorem [2] [3] [4] [6] [14], $(1-\alpha)$ Confidence Interval for Population Mean (μ) of Percentage Delay (d_i) is,

$$\mu_{d_i} = \left(\bar{x} - c\frac{\sigma}{\sqrt{n}}, \bar{x} + c\frac{\sigma}{\sqrt{n}}\right) \qquad \dots (2)$$

Where,

$$\overline{x} = \text{Sample Mean} = \frac{\sum_{i=1}^{n} d_i}{n}$$

$$\sigma = s = \text{Sample Standard Deviation} = \sqrt{\frac{\sum_{i=1}^{n} d_i^2}{n} - \left(\frac{\sum_{i=1}^{n} d_i}{n}\right)^2}$$

c = 1.96 for 95% Confidence, and n =Sample Size = 30 in this case

2.4 Relative Importance Index (RII)

Kometa et al. [10] used the *Relative Importance Index (RII)* method to determine the relative importance of various causes of delays. The five-point scale ranged from 1 (not significant) to 5 (extremely significant) was adopted and transformed to relative importance indices (RII) for each cause as follows:

$$RII = \frac{\sum W}{A^*N} \qquad \dots (3)$$

Where,

"W" is the weighting given to each factor by the respondents (ranging from 1 to 5),

"A" is the highest weight (i.e. 5 in this case), and

"N" is the total number of respondents.

The RII value had a range from 0 to 1, higher the value of RII, more important was the cause or effect of delays. The RII was used to rank the different causes.

2.5 Relative Significance Index (RSI)

The Relative Importance Index (RII) method suggested by Kometa et al. [10] had focused merely on the weighting given by the respondents (frequency) despite the amount of delay (magnitude) that the relevant project was undergone. That means, RII model assumes, all the projects are undergone the similar impact in the context of amount of delay, when the delays are ranked. But, in real practice we know that most frequent delay causes may not always be the most significance delay causes, in the context of the actual impact.

In order to supplement the above drawback, more sophisticated method (a new equation) has been introduced in this study with the new input parameter of *Percentage Delay* (a parameter of the *Magnitude of Delay*) in order to reveal the *Relative Significance* of the various causes of delays. The five-point scale ranged from 1 (not significant) to 5 (extremely significant) was adopted and transformed to *Relative Significance Indices* (*RSI*) for each cause as follows:

$$RSI = \frac{\sum_{i=1}^{n} (W_i * d_i)}{A * \sum_{i=1}^{n} d_i} \qquad \dots (4)$$

Where,

" W_i " is the weighting given to the particular cause for *i*th project by the respondents (ranging from 1 to 5),

"d_i" is the Percentage Delay of *i*th project,

$$d_i = \frac{t_{\text{Actually Elapsed}} - t_{\text{Planned}}}{t_{\text{Planned}}}$$

"A" is the highest weight (i.e. 5 in this case), and

"n" is the total number of projects (number of respondents, i.e. 30 in this case).

The RSI value had a range from 0 to 1, higher the value of RSI, more significant is the cause or effect of delays. The RSI was used to *Rank (R)* the different causes. These rankings made it possible to reveal the *Relative Significance* of the *Delay Factors* as perceived by the Contractors of Road Construction in Sri Lanka.

3. Analysis

Analysis of the following items is illustrated with regard to the survey carried out based on the duration of road construction projects in Sri Lanka that targeted at the local road construction Contractors.

- Respondents' Background with respect to Education, Occupational level, and Number of years working experience
- Confidence Interval for Population Mean of Percentage Delay
- Relative Significance Index (RSI)
- Ranking of delay factors based on RSI

Finally, based on the analysis, the results will be discussed upon the factors influencing the duration of road construction projects in Sri Lanka.

3.1 Respondents' Background

In this study, 30 respondents were participated representing distinct road construction projects. Their Background was analysed with respect to the *Education*, the *Occupational level*, and the *Number of years of working experience*. The result were analysed using MS-Excel Statistical Package.

The Table 1 below illustrates the detailed analysis of *Respondents' Background*, which was analysed with respect to the *Education*, the *Occupational level*, and the *Number of years of working experience*.

With respect to their education; 40 % of them had a *Diploma*, 53 % of them had a *Degree*, and 7 % of them had *Post graduate* qualifications.

With respect to their occupational level; 20 % of them operated as *Non-executives*, 50 % of them operated as *Executives*, and 30 % of them operated as *Managerial* capacities.

With respect to their number of years of working experience; 13 % of them had Less than 2 years, 17 % of them had 2-5 years, 40 % of them had 6-10 years, and 30 % of them had More than 10 years of working experience.

These demographic statistics about the respondents suggest sufficient exposure to make the information acquired reliable, and thus the opinions are thought to reflect the real situation in the prevailing context of the road construction projects in Sri Lanka.

Table 1 – Analysis of Respondents' Background

Percentage	 	40%	53%	7%		20%	50%	30%		13%	17%	40%	30%
Total		12	16	2		9	15	6		4	5	12	6
· · · · · · · · · · · · · · · · · · ·	1 	! 			I	<u> </u>			۱. <u></u>	!	<u>ل</u>		
Responder # 30			~					Λ !					1
Responder # 29		2				2					>		
Responder # 28			>				>			L		>	
Responder # 27			>	_			>			L			1
Responder # 26	ŀ	2				2				2			
Responder # 25			>					>	ļ				1
Responder # 24			\geq				>					~	
Responder # 23		>											٨
Responder # 22			γ			i	٧				~		
Responder # 21		Ż				5				5			
Responder # 20	1		$\overline{}$		1		Ϋ́		1		~		
Responder # 19	1			~	1			٨				γ	
Responder # 18	1	>			1		V						~
Responder # 17	1	-	1		1			Ŷ				1	
Responder # 16	1	>			1	7						٧	
Responder # 15	1		Ż	-	í		١			5			
Responder # 14		~			1		1			-		1	
Responder # 13	1		1	-	1			Ņ					~
Responder # 12	1		1		1			1				1	-
Responder # 11		Ż					٧				-	٧	
Responder # 10		-	1			-		1			-	1	
Responder # 09	1	~	_			1					~	—	-
Responder # 08			1	-			ζ			1		-	_
Responder # 07		~					1					~	-
Responder # 06	{			~				1					>
Responder # 05	ł	-	V				~	-		-		7	-
Responder # 04		1	_			1		_			1		_
Responder # 03		-				H		1			<u> </u>		5
Responder # 02			· /				~					~	4
Responder # 01		ر ا	-			_	- ·					-	
		-	_	_	-	-	-		_	_		_	-
	ducation	Diploma	Degree	Post graduate	ccupational level	Non-executive	Executive	Managerial	umber of years of working experience	Less than 2 years	2–5 years	6-10 years	More than 10 years
ĺ	12	<u>D</u>	മ്	2	finoc	۲Ż	ш	Ma	Q E	Ľ.	Å	Ъ	۶.

3.2 Confidence Interval for Population Mean of Percentage Delay

As per the Equation 2, $(1-\alpha)$ Confidence Interval for Population Mean (μ) of Percentage Delay (d_i) is,

$$\mu_{d_t} = \left(\bar{x} - c\frac{\sigma}{\sqrt{n}}, \bar{x} + c\frac{\sigma}{\sqrt{n}}\right)$$

Let's calculate the elementary items as follows for n = Sample Size = 30,

 $\bar{x} = \text{Sample Mean} = \frac{\sum_{i=1}^{n} d_i}{n} = \frac{21.69}{30} = 0.72$ $\sigma = s = \text{Sample Standard Deviation} = \sqrt{\frac{\sum_{i=1}^{n} d_i^2}{n} - \left(\frac{\sum_{i=1}^{n} d_i}{n}\right)^2} \approx \sqrt{\frac{21.64}{30} - \left(\frac{21.69}{30}\right)^2} = 0.45$

c=1.96 for 95% Confidence Interval (Significance Level $\alpha=0.05$)

Therefore,

$$\mu_{d_i} = \left(0.72 - 1.96 * \frac{0.45}{\sqrt{30}}, 0.72 + 1.96 * \frac{0.45}{\sqrt{30}}\right)$$
$$\mu_{d_i} = (0.56, 0.88)$$

Thus, it can be concluded that the mean *Percentage Delay* lies between 0.56 and 0.88 with respect to the road construction projects in Sri Lanka (with 95% Confidence). This means that the local road construction projects are experienced 56 % - 88 % of average time overrun compared to the original (planned) project duration.

3.3 Relative Significance Index (RSI) and Ranking of Delay Factors

As per the *Equation 4*, Relative Significance Index (RSI) is given by,

$$RSI = \frac{\sum_{i=1}^{n} (W_i * d_i)}{A * \sum_{i=1}^{n} d_i}$$

Let's calculate the elementary items as follows,

" W_i " is the weighting given to the particular cause for *i*th project by the respondents (ranging from 1 to 5),

"d," is the Percentage Delay of *i*th project, $d_{i} = \frac{t_{A \text{ cm}} t_{i} \text{ Expect}}{t_{A \text{ cm}} t_{i} \text{ Expect}} = \frac{t_{A \text{ cm}} t_{i}}{t_{A \text{ cm}} t_{i} \text{ Expect}}$

"A" is the highest weight (i.e. 5 in this case), and

"n" is the total number of projects (number of respondents i.e. 30 in this case).

The output of the survey carried out was analysed using MS-Excel Statistical Package. The Table 2 and 3 below illustrate the detailed analysis of *Relative Significance Index* (*RSI*) and *Rank* (*Group & Overall*) of various *Causes* of *Delays* (*Delay Factors*). Further, the *Proportionate Significances* of *Delay Factors* were identified via *Weightages* (*Group & Overall*). After that, *Most Significance Delay Factors* were highlighted.

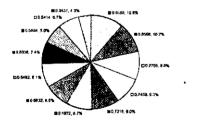
Table 2 – A	nalysis of R	elative Signifi	cance Index (RSI)

	Piejeci = D1	Piejects 02	Psoject # 83	Preject # 04	Paoject e US	Project # CK	Perjact • Cf	Project # 63	Project # 05	Project & 10	Piojeci # 11	Project # 12	Project # 13	Preject # 14	Project # 15	Project # 16	Piojecte 17	Project 1	Pioject # 19	Project = 20	Piologi & 21	Project # 22	Projects 23	Project # 24	Project e 25	Pisject # 76	Project P 27	Projecte 25	Erejecte 3	Preject + 10	_
Percentage Delay (d,)	1	8°'1	51.0	8	ŝ		19.0	` ;	6.67	578	9 77	5	8	191	1970	1.06	2.96	\$2.0	5	5	1910	-	5	12	19.9	15.0	999	6	3	5	
Road Construction Delay Factors	Responder's Scare 01 (W.)	Roopendar's Score # 02 (W ₂) (W), 44	Repender's Scare # 03 (Wr)	Rumpahular's Scora # 04 [Wa] [Wu] + 4a	Respender's Score # 05 Mys	Responder's Score# 06 (Mu) (Mi) - 44	Responder's Score# 07 (Nr.) (Nr.) . 41	Reporter's Score's (B. (W.s.)	Responden's Scare # 09 (Wu) (Wy) . 45	Responder's Score # 19 M'ssl	Respectder's Score # 15 [W+1] (VK+1) - 413	Rungender'n Scare#12 (M12) (M12) - 413	Ampanilot's Score + () (M's) (M's) - dia	Rapender's Score 14 (Wid) (Wid) - dia	Responder'n Scare & 15 (M'r) (Wra) - 613	Responder's Score # 16 (Wis) (Wis) - 44	Respenden's Susser17 (W-17) (W-11) - 411	Reepatider's Score # 19 (M(d) (M(d) - dec	Responder's Score # 19 (Wr.)	Resonder's Scare # 20 [Wail (Wail - 4:5	Respondent's Score # 21 (Wer)	Respender's Score # 22 (W2) (W1) - du	Responder's Score # 23 (Witz) (Witz) - 453	Rmpandai's Scale 24 (Mad	Respected of Scare # 25 (Mrs.)	Responderte Score # 24 - 1942	Rmpander's Score # 27 (W ₂₇)	(W13) - 429 Raugendar's Score # 21 (W2a)	Responder's Score A 23 (W ₇₅)	(Win) - d.c. Respondents Scarlo # 20 (Minu) fWind - div	
lactor's responsibility;	12122	11127	18722		1 s l c an	11100	Linez	111100	11120			Titin	litio	Filiami	a láit	t i li mi	121100	11025	11100		11170	n lu i nec	11110	n] 1111	9111	F 133	<u></u>	ALLE	តាមជ	17 4 26	an l
1 Delay in deheav of meterals to still 21Shortane of materials on the	ttt:		1 10		1 1 200	11200	1 1002	1118	11158	HI IN	1100	1150	titim	1 6 67	1 200	1110	1 900	111m	titin	Hiliz	tti	1100	5 16	7 3 3	8 113	11/2	5115	10 1 1	3014 3	33 1 2.0	50 10
3 Construction m. Jakes and paterine work	15 33	5 5 10	2 2 1 5		1 1 3 00			1 1 2 20	1 20	1 175	1 080	1 (1)40	13150	1 6 67	1 200	1 1 100	4 805	1 075	1110		126	13 05	1 3 16	7 5 5	11 13	0 1 2	57 5 3	and i i i	3112	50 5 25	ō l
a Poor skilt and expension of labour	Hff	1		3 3	11 100	1 100	1 2 2 10	甘油	1136	1110	Line	1117m	t i lim	1 BFT	1 26	13 30	4 800	111075	1117		1120	1400	4 1 7		elifi	50 5 3	3117	40 1 1	30 4 3	33 3 1.50	50
5 Shotsge of stie letting	1.12	1117	1155	t t im	4 4 20	11875	1 057	1113	1 25	11100	1110P	11110	tstam	11667	1 2 17	1110	4 800	5 1 25	13 1.00	4 16	4 26	713104	5116	7 5 6	11 113	33 4 1 2	57 4 2	40 3 3	DO ISIA	17 4 20	JO I
biometraductions of concern	H	1114	16 15		1 100	1 075	1 1 1 1	1111	11 20	2 12 1	31041	1110	Him	1111	1 20	1110	2 100	1 075	11100	t ff	13 20	n i i n a		9 4 4	117	50 3 2	00 3 3	80 4 1	2117	50 3 15	3T
7 Financial proteins	Hiff		5 17	3 701	5 5 m	1111	1 1 1177	11167	1 17	1117	1 1 1 1 1 1	र्ति रेजिजी	t tim	15 Am	5 122	51500	5 10.00	5 5	1113	it lí a	1111	1 1 1 1 1	5 16	7 5 5	11 5 4	17 1 2	81513	0 5 1	67 4 3	33 5 25	a i
8 Centengion protivers with citizes	1 2 2	1111	1157	13 200	5 4.00	2 040	1 200	11100	2 13	1 1 1 1 1 1 1 1 1 1 1 1 1 1 1 1 1 1 1 1	2 0 60	11114	lilim	1 1 1	1 200	1 101	3 6.00	4 100	11100		7 7 1 3	3 4 06	3 10	0 3 3	67 3 2	41 2 1	33 4 2	0111	00 3 2	50 3 150	ā
9 Lucia di subcervizzinte sitella	1111	1110	1111	3 200	2 300	1.1.2	1 267	1 1 33	1 26		ALDER	15 250	1 i i m	1 6 67	4 767	1110	3 800	4 100	1111	1111	1 1 76	7 1 16	3 10	0 2 2	u i i	3 1 2	F 112	0111	0 5 4	17 4 2.8	D.
Vicent State State States States	t li	1110	1 20		2 300	1 1 100	1 757		1 0 06	103	2102	1100	1.1.7	4 2.67	1 9.67	2 200	1 200	1 0.25	1 0 77	2 07		1 0 1	1 03		22 139	10	17 2 1	20 1 0	39 1 0	83 1 05	ឆា
10 Lack ti sto st tintters staf		3 30	1 1 20	1.1200	2	1 1 1 1 1	1 20	8 157	6 27		6 1 10		1.1.5	1 45	\$ 22	15 6 01	5 1000	5 15	1 1 1 2	111		1 06	15116	7 6 6	<u> </u>	õ H	के रेनि	mili	8 1 1	17 5 25	ลีไ
	1.1.1.1		1 1 10		1 390		1 1000		1 30	12107	3 000	1 3 2.20	1 2 2 2 2 2	2 2 2 2 2	1 100	12 200	1 600	1076	11.0	d st i i	1 1 20	0 3 050	1 1 3	1 1 2		5115		20 1 1	miji	57 3 15	តិ
	13183	11113	1(113	1 1 1 1 1	i a l a m	12112	31,10.07	1.3 1100	1 20	1.1010	11100	111134	13130	11 3 30	1 2 10	13 300	1100	111013	1 1 1 1 1 1 1 1	111111	1.1.1.1	1.1.1.1.1.1.1	11113	<u>o i s 1 s</u>	1111	201212	w [1.].?	101414	w1+1;		<u>۳</u>
sudiant's responsibility;	1 1 2 2		15140		10100	14 . 2	1 . 1	1.1022	LIPE		1 a la c	111.00	11110	11100	1 0 62	11100	i i con	111036	1.10.22	11102	1.100	714184	T I T A S		20 1 1 1	67 1 5 1 0	67 1 1 0	90 1 1 f	33 [1] 0	13 1 05	ส
	1153	3 2 30	1 6 15	3 3 9 90	3 500	12 123	1 4	11103	1112		14 8		141400	1 300	1 4 12	1 120	4 200	1 0.2	110.33			2 2 0 3	1 2 0 2		11 2 2	5 1 1	2017	30 2 10	57 3 3	50 3 15	តី
	1 33	3 4 50			1 100	1	1 20	1 1 1 1 1 1 1 1 1 1 1 1 1 1 1 1 1 1 1 1	4 13	1 2 0.50	1105	문답	1.1.	131500	4 12	1 240	1	1 0.22	1 1 1 1 2 2			1103	1 1 0 0		<u></u>	픪늰		60 1 1	33	103 1 05	<u> </u>
IS plack of expensions on the past of the consultant's sale staf (managerial and supervision)	117	1 3 45	1 1 2 2	13130	1 3 3 6			1100	1 00		1 0.4	11.2	11100	1 107	1 20	1 1 1 20	4 000	1102	1 1 1 1 2 3										71 1 1	33 4 20	ñ.
75 Detay of and staw supervision of making decisions	14144	나라면		2 2 2 2 2 2	2 2 2 2 2 2 2	4 1.50	3.1	1112	1 20		1 88	111(#	12128	121200	- 10	12 200	4 010		1 1 3		1 5	100				m 2 4		m 5 1	67 5 4	17 4 20	กั
17 normalite documents		11/2		2 20	1 200			12115			1 100		1 1 1 1 1 1 1 1	1 1 5 53	2 333	1 1 1 100	1 000		1 1 2 2		1 1 2	2 4 06				0 1 1	70 12		nii	33 3 25	٥İ -
18 Samera e gerg entrutions	12122	2 3 49	1 3 2 2	1 2 3 3 8	1 386	111075	11/26/	1111	1 25	1111	3111	1111200	11140	1100	11,100	11 1 1 100	11800	13112	4 1 1,33	14 1.5	11120	4100	4 1 3		<u>w 121</u>	11111	201414		10 10 10	2013153	~.
er's reportability:	1				721200	1.11.000	1 . 1	1.1.0.00	Liter		11110	- + r / m		TTT:S	11120	171728	171120	Triage	1			1/2/02			TICLO	21110	81176	601110	77 7 7 4 4	571102	20
19 Jakk of working for which a	1 11	4 3 19	1 3 22	3 390	3 380		1 3 3	11033	1 06		1 03		1111	1110	TON		1 200	1100	1103	1 10.2		2 1 00	1 1 2 3		<u># 1</u>	20 4 7 7	8 10		57 1 1 7	57 1 05	<u>~</u>
20)Situates a milica dedicana	11 133	3 1 60	1 37		4 4 50	1 075	1 200	121167	26	12 275	1100	1110		1 6.57	1 33	131500	1 800	4 1.00		1 1 2	2	1. 1. 1. 1. 1. 1. 1. 1. 1. 1. 1. 1. 1. 1			811	끝나			00 1 1 2	50 4 20	ã.
אין איז בו אולי בו אי אלי נטוייבנייז	13133	11112	11 13	12 200	2 200	11 075	14 20	1 02	1 20	1 1 075	1 08	1 3 1 150	111100	111500	1 200	4 200	11900	11 10.25	11100	111		0 3 05		부러권	놂냔		품문문		211	40 4 20	ã l
22 Contract mod features (not accent and addition of new work to the project and change in specifications).	15 55	<u>6 5 7.4</u>	1 1 9 2	1 360	2 2 2 00	1 0 25	4 267	15 1.67	15 33	3 5 25	110	1 5 2 50	141400	1 5 (0 30	2 333	5 500	3 1000	13 13	15 11.67	15 19	1 3 1 2.0	0 3 08		비하	12 2 4	<u> </u>	<u> </u>	붪	2121		쓹
20) Financial productions (delayed payments, financial difficulture, and economic problems)	3 33	3 1 1 1 5 0	1 5 37	1 1 1 1 1 1 1 1	4 4 80	15 125	12 1.30	15 1.67	12 33	3 5 125	5 1.00	1111200	<u>1515.00</u>	121830	1125	151500	<u>1 B 00</u>	11112	1110	11119	1 2 3.3	3 [5 0.8	1 2 1 1 6	1210	19 14 3	71 J J J J	11113	m i i i	HUU] 4 [3	33 5 29	쁴
erast bectore	1																											=1.14	in til i		_
24 Just of materials on the material	12 27	2 1 150	3 22	12 200	2 200	1 3 1.25	1 267	2 087	2 1.3	3 2 0,50	200	151100	111100	13 500	2 130	2 200	12 400	1 0 25	12 067	12 07	12113	3 2 03	11110	0 2 2	4 3 2	<u>w 711</u>	월 기	<i>a</i>) 1 0		163 2 10	祭
75 . In the any extend and installing the method	2 27	211114	11122	2 20	21259	151525	1 4 267	11033	1 08	7111025	1 0 20	1 110.50	121200	111157	1 0 តែ	1 1 1 100	1 200	102	11033	1110.2	3110.0	211105	711163	31111	22 1 0	63 1 9	67 1 D	80 1 0	33 1 2 1	67 3 0 5	50
A Berry was store pour a	15 55	5 3 7 5	5 17	3 3 50	1 1 1 00	15 : 25	15 333	11111	4 25	7 4 1 00	41080	1 4 1 2 00	141400	11667	5 333	1 4 A DO	14 800	4 1.00	11133	1 1 1 1	7 4 26	7 4 05	14113	015 6	11 4 3	33 4 2	F C + 2	40 4 1	33 1 5 4	17 4 20	00 I
27 Berne sta sandhang "mart og ern of sis 3	† i l i i	4 5 75	12 15	1 1 40	1 308	5 3 25	15 313	11 100	1126	7 2 0 50	11 080	1 11150	111300	1133500	3 200	2 200	1 1 100	1 075	131100	1 1 1 1	713120	0 3 9 5	1 3 1 10	0 4 4	B 3 2	知り?	00 1 1	80 1 1	10112	150 2 1 1 5	50 [
2 Boos promotion a primer and in manage and an only are 1	1 14	1 1 15	2 15	1 1 3 100	1136	111725	121133	1 0 3	12113	1 t 1025	1103	3 1 1 1 1 1 1 1 1 1 1 1 1 1 1 1 1 1 1 1	11100	1110	1 0 67	2 200	1 200	t 025	1110.33	11103	3 1 D E	7 1 1 0 2	2 06	2 1 1	22 1 1 2	63)140	ទាប	60 1 0	133 1 0	1011101	50 [
N Charges oliver and moder and	titta	1119	111107	11390	1 1 1 1 100	15 125	11200	12 082	11106	7 1 1 0 3	2104	1121100	111100	∣ ไ เ∔่ เ⊠ี	1 0 57	11100	1 200	11025	111033	11103	911108	2 1 3 1 0 5	11163	01111	22 1 0	80 211	39 1 0	60110	139 1] 0	105	0
) K3 1 1 D	

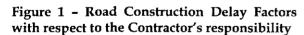
Table 3 - Ranking of Delay Factors based on Relative Significance Index (RSI)

	Road Construction Delay Factors	RS.			Moichtoco	Meiglidge	
1		11		Group	Overali	Group	Overall
(1) Contra	ctor's responsibility;	1 🖵			·{		
	Poor site management	0.86	10	1	2	10,8%	4.650%
	Financial problems	0.85	8	2	3	10.7%	4.612%
	Shortage of site labour	0.77	15	3	9	9.6%	4.133%
	Shortage of materials on site	0.74	9	4	11	9.3%	4.001%
9	Lack of subcontractor's skills	0.72	6	5	12	3.0%	3.871%
	Construction mistakes and defective work	0.69	2	6	13	B.7%	3.740%
4	Poor skills and experience of labour	0.68		7	14	8.5%	3.685%
	Delay in delivery of meterials to site	0.649		8	18	8.1%	3.483%
	Coordination problems with others	0,593	B	9	17	7.4%	3.185%
	Low productivity of labour	0.566		10	19	7.0%	3.039%
	Equipments and tool shortage on site	0.54		11	20	6.7%	2.904%
	Lack of site contractor's staff	0.343	<u>и</u>]	12	27	4.3%	1.841%
	tant's responsibility;]					
	Incomplete documents	0.790		1	8	21.9%	4 274%
	Delayed and slow supervision in making decisions	0.78		2	1	21.5%	4.213%
	Slowness in giving instructions	0.75		3	10	20.7%	4,047%
	Lack of experience on the part of the consultant	0.52		4	21	14.3%	2.794%
	Absence of consultant's site staff	0.43		5	22	12.0%	2.351%
15	Lack of experience on the part of the consultant's site staff (managerial and supervisory personnel)	0.350	16	6	25	9.6%	1.881%
(3) Owner	s responsibility:						
23	Financial problems (delayed payments, financial difficulties, and economic problems)	0.871		1	. 1 .	25.4%	4.710%
	Contract modifications (replacement and addition of new work to the project and change in specifications)	0.85		2	5	24.8%	4.565%
	Slowness in making decisions	0.784		3	8	22.7%	4.209%
	Lack of coordination with contractors	0.58		4	18	16,9%	3.138%
	Lack of working knowledge	0.35	5	5	24	10.3%	1.901%
(4) Externa		1	_	·			
	Poor weather conditions	0.85		1	4	24.3%	4.569%
	Poor site conditions (location, ground, etc.)	0.68		2	15	19.5%	3.656%
	Lack of materials on the market	0.42		3	23	12.1%	2.273%
	Transportation delays	0.34		4	26	9.8%	1.841%
	Poor economic conditions (currency, inflation rate, etc.) External work due to public agencies (roads, utilities and public services)	0.336		5	28	9.6%	1.802%
		0.32		6	29	9.2%	1.723%
	Lack of equipment and tools on the market Changes in laws and regulations	0.287			30	8.2%	1.540%
29	Chariges in aws and regulations	0.258	4	8	31	7.4%	1.388%

The different groups (Contractor, Consultant, Owner, and External factors) were further analysed upon the *Group Rank*, and the *Proportionate Significances* of *Delay Factors* were depicted in Figure 1, 2, 3, and 4 respectively.



I Fear Alls memogenent Filteratelle probleme Strottage of vale labour *Lack of constructure y a statutage of a constructure y a statu-Descructure materials and objective work (Poor suble materials and objective work) (Poor suble strottage of constructure of labour (Poor suble strottage) (Poor suble strott*



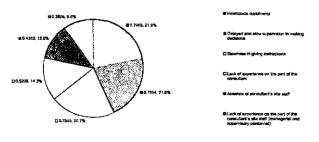

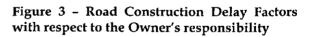


Figure 2 – Road Construction Delay Factors with respect to the Consultant's responsibility







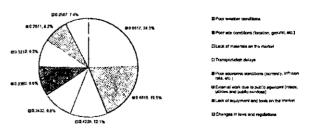


Figure 4 – Road Construction Delay Factors with respect to the External factors

Most significant Contractor's responsibilities were: Poor site management (RSI = 0.8668, GW = 10.8%, OW = 4.650%), Financial problems (RSI = 0.8598, GW = 10.7%, OW = 4.612%), Shortage of site labour (RSI = 0.7705, GW = 9.6%, OW = 4.133%), Shortage of materials on site (RSI = 0.7459, GW = 9.3%, OW = 4.001%), Lack of subcontractor's skills (RSI = 0.7216, GW = 9.0%, OW = 3.871%), Construction mistakes and defective work (RSI = 0.6972, GW = 8.7%, OW = 3.740%), Poor skills and experience of labour (RSI = 0.6832, GW = 8.5%, OW = 3.665%), and Delay in delivery of materials to site (RSI = 0.6492, GW = 8.1%, OW = 3.483%).

Most significant Consultant's responsibilities were: Incomplete documents (RSI = 0.7968, GW = 21.9%, OW = 4.274%), Delayed and slow supervision in making decisions (RSI = 0.7854, GW = 21.5%, OW = 4.213%), and Slowness in giving instructions (RSI = 0.7545, GW = 20.7%, OW = 4.047%).

Most significant Owner's responsibilities were: Financial problems (delayed payments, financial difficulties, and economic problems) (RSI = 0.8781, GW = 25.4%, OW = 4.710%), Contract modifications (replacement and addition of new work to the project and change in specifications) (RSI = 0.8510, GW = 24.6%, OW = 4.565%), and Slowness in making decisions (RSI = 0.7847, GW = 22.7%, OW = 4.209%).

Table 4 - Overall Ranking of Delay Factorsbased on Relative Significance Index (RSI)

Most significant *External factors* were: *Poor* weather conditions (RSI = 0.8517, GW = 24.3%, OW = 4.569%), and *Poor site conditions* (location, ground, etc.) (RSI = 0.6815, GW = 19.5%, OW = 3.656%).

Finally, in Table 4, all the *Causes of Delays* were again ranked upon the *Overall Rank*, and the relevant *responsibilities* of each cause (Delay Factor) were highlighted. The *Proportionate Significances* of *Road Construction Delay Factors* for all 4 groups were identified via Weightages (Overall), and depicted in Figure 9.

Therefore the Factors Influencing the Duration of Road Construction Projects in Sri Lanka, can be tabulated as in Table 5.

According to the above findings, it is obvious that the *Contractor* is the most responsible party for the road construction delays in Sri Lanka, compared to the *Consultant* and the *Owner*. However, the responsibility of *Owner* is perceived important than the *Consultant* as per the revealed facts. *External factors* have also contributed to the delays, but not at a very significant level.

Road Construction Delay Factors	Responsibility	RSI	Rank (Overall)	Weightage (Overall)
	Re	ļ		-
Financial problems (delayed payments, financial difficulties, and economic problems)	Cwner: 17-	0.8781	1	4.710%
Poor site management	Conference	0.8668	2	4.650%
Financial problems	Contractor External Factor	0.8598	3	4.612%
Poor weather conditions	External Factor	0.8517	4	4.569%
Contract modifications (replacement and addition of new work to the project and change in specifications)	With Owners 1"	0.8510	5	4.565%
Incomplete documents	Consultant	0.7968	6	4.274%
Delayed and slow supervision in making decisions	Consultant	0.7854	7	4.213%
Slowness in making decisions	Owner	0.7847	8	4,209%
Shortage of site tabour	CONTRACTO	0.7705	9	4.133%
Slowness in giving instructions	Consultant	0.7545	10	4.047%
Shortage of materials on site	Contractor	0.7459	11	4.001%
Lack of subcontractor's skills	Contractor	0.7216	12	3.871%
Construction mistakes and defective work	Confinetor	0.6972	13	3.740%
Poor skills and experience of labour	Confractor	0.6832	14	3.665%
Poor site conditions (location, ground, etc.)	External Factor	0.6815	15	3.656%
Detay in delivery of materials to site	Confractor	0.6492	16	3.483%
Coordination problems with others	Contractor	0.5938	17	3.185%
Lack of coordination with contractors	Owner	0.5849	18	3 138%
Low productivity of labour	Contractor	0.5664	19	3,039%
Equipments and tool shortage on site	Contractor	0.5414	20	2.904%
Lack of experience on the part of the consultant	Consultant	0.5209	21	2.794%
Absence of consultant's site staff	Consultant	0.4383	22	2.351%
Lack of materials on the market	External Factor	0.4238	23	2.273%
Lack of working knowledge	Owner	0.3545	24	1,901%
Lack of experience on the part of the consultant's site staff (managerial and supervisory personnel)	Consultant	0.3506	25	1.881%
Transportation delays	External Factor	0.3432	26	1.841%
Lack of sile contractor's staff	Contractor	0.3431	27	1.841%
Poor economic conditions (currency, inflation rate, etc.)	External Factor	0 3360	28	1.802%
External work due to public agencies (roads, utilities and public services)	External Factor	0.3212	29	1.723%
Lack of equipment and tools on the market	External Factor	0.2871	30	1.540%
Changes in laws and regulations	External Factor	0 2587	31	1.388%

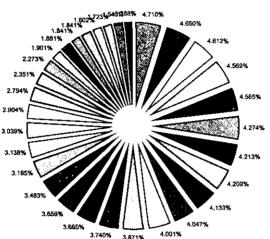


Figure 5 - Road Construction Delay Factors (for all 4 cases)

Financial problems (delayed payments, financial difficulties, and economic problems)

Poor site management

E Financial problems

Poor weather conditions

Contract modifications (replacement and addition of new work to the project and change in specifications) Incomplete documents

Delayed and slow supervision in making decisions

Slowness in making decisions

Shortage of site labour

Slowness in giving instructions

Shortage of materials on site

Lack of subcontractor's skills

Construction mistakes and defective work

Poor skills and experience of labour

Poor site conditions (location, ground, etc.)

Delay in delivery of materials to site

Coordination problems with others

Lack of coordination with contractors

CLow productivity of labour

Equipments and tool shortage on site

Lack of experience on the part of the consultant

Absence of consultant's site staff

Lack of materials on the market

Lack of working knowledge

 Lack of experience on the part of the consultant's site staff (managerial and supervisory personnel)
 Transportation delays

CLack of site contractor's staff

CPoor economic conditions (currency, inflation rate, etc.)

External work due to public agencies (roads, utilities and public services)

Weightage

4.710% 4.650% 4.612% 4.569% 4.555% 4.274% 4.205% 4.213% 4.205% 4.133% 4.047% 4.001% 3.871% 3.871% 3.740% 3.865%

Overall

CLack of equipment and tools on the market

Changes in laws and regulations

Road Construction Delay Factors	Responsibility	RSI	Rank (Overall)
Financial problems (delayed payments, financial difficulties, and economic problems)	Ownor	0.8781	1
Poor site management	Contractor	0.8668	2
Financial problems	Contractor	0.8598	3
Poor weather conditions	External Factors	0.8517	4
Contract modifications (replacement and addition of new work to the project and change in specifications)	West Covner 24	0.8510	5
Incomplete documents	, Consultant	0.7968	6
Delayed and slow supervision in making decisions	Consultant	0.7854	7
Slowness in making decisions	Civiner's	0.7847	8
Shortage of site labour	Contractor	0.7705	9
Slowness in giving instructions	Consultant	9,7545	10
Shortage of materials on site	Contractory	0.7459	11
Lack of subcontractor's skills	Contractor	0.7216	12
Construction mistakes and defective work	Contractor	0.6972	13
Poor skills and experience of labour	Confination	0.6832	14
Poor site conditions (location, ground, etc.)	External Factor	0.6815	15
Delay in delivery of materials to site	Contractor	0.8492	16

 Table 5 - Factors Influencing the Duration of

 Road Construction Projects in Sri Lanka

4. Discussion

This study focused on the delays of road construction projects, and a formal attempt made to reveal the factors influencing the duration of road construction projects in Sri Lanka from Contractor's perspective.

The data for the analysis were collected via a survey targeted at the local road construction Contractors. The collected data yielded a reliability coefficient of 90%.

This study found that the local road construction projects are experienced 56 % - 88 % of average time overrun compared to the original (planned) project duration. This finding was obtained from statistical inference of percentage delay, which is a new parameter introduced in this study.

Another new concept that has been introduced in this study is the Relative Significance Index (RSI). The RSI is mainly adhered with the input parameters of Respondent's Weighting and Percentage Delay in order to measure the relative significance of Delay Factors. The results of the analysis show that, from a total of variables (Delay Factors) examined, 31 separated into four categories by the responsibility, the major factors causing delay in road construction projects are factors due to the Contractor, followed by factors due to the Owner, factors due to the Consultant, and finally factors due to External Factors.

According to the findings, the financial problems of the Owner as well as of the Contractor, is the most influencing factor in causing delay in road construction projects in Sri Lanka. Poor site management by the poor weather Contractor, followed by conditions that is an External Factor, contract modifications by the Owner, incomplete documents, delayed and slow supervision in making decisions and giving instructions by both the Consultant and the Owner appeared to be the next critical factors in causing delays in local road constructions. Further, the responsibilities of the Contractor such as, shortage of site labour and materials, lack of subcontractor's skills, construction mistakes and defective work, poor skills and experience of labour, and finally delay in delivery of materials to site were revealed as the factors with significant probability of causing delays.

Therefore, a stern emphasis has to be drawn for the following focusing areas in order to mitigate the effects of delays in road construction projects in Sri Lanka.

4.1 Financial problems

Cash flow problems / financial difficulties, and insufficient resources by the contractors can be eliminated by a good practice in the contractor selection process. It is therefore essential to take into account not only on the lowest bidding price, but also the previous working experience and reputation of the contractors and subcontractors.

Proper costing is essential in every road construction project. The initial cost estimates shall be as accurate as possible. This would allow Owners to ensure that the required funds for executing the project are sourced on time and made available when required. Cost and value engineering principles must be applied at all stages of the project.

Financial Support as well as Technical Support is a very necessary and urgent step for road construction investments, since the results of the analysis show that financial problems are the most influencing factor causing delay. Further, Capacity Building is essential for sustainable development. Governments shall set up deliberate schemes that can help local contractors build their capacity by availing them credit facilities. This would ensure adequate equipment availability.

Delayed payments due to complex financial processes in Owner organizations would cause financial difficulties to contractors, and consequently cause time overruns. Therefore, Owners shall ensure that they have sufficient funds available for the projects before commissioning.

4.2 **Poor site management**

Contractors shall have able site managers for plan their work properly, and for the smooth execution of work. During the execution stage of the project, site managers shall ensure that the contractual obligations are dealt with diligently within the stipulated Cost, Time, and the Quality of Works.

Since there are many parties (Owner, Consultant, Contractor, and Sub-contractors etc.) involved in a project, the communication between the parties is very crucial for the success of the project. Any problem with communication can lead to severe misunderstanding and hence delays in the execution of the project. Therefore, proper communication channels between the various parties shall be established during the planning stage.

Effective communication can alleviate most of the factors that cause delays in road construction projects. Owners ought to promote team building communication processes. Site managers need to deal with all project issues objectively and ensure that all communication is project issue based.

4.3 **Poor weather conditions**

The projects earmarked for construction shall be properly planned and timed in such a way that most of the works can be executed in seasons of clement weather. Further, the Contractors have to expedite and complete the works as much as possible within that period since the weather conditions in Sri Lanka may not remain the same for a long period.

4.4 Contract modifications

Excessive change orders (Contract modifications) have a tremendous effect on the financial performance of a road construction project. According to many experts, the average cost of change orders on road construction, as a percentage of the original project budget, is 5%-10%. Therefore, Owners shall draw more emphasis in this regard before initiate a modification in the contract. However, contingency allowances may be incorporated for inevitable variations.

For any project, scope needs to be well defined from inception to completion. Scope changes often lead to claims, and sometimes to disruption of work due to inadequate analysis of the project in its initial stages. Further, it shall be borne in mind that contractors tend to claim over the price variations so as to cover up for any short falls in their initial bids. This implies that the variations that result from scope enlargements are more costly hence compound cost escalation. Effective scope definition is therefore indispensable for a successful project delivery.

4.5 Incomplete documents / Slowness in making decisions

While drawing the contract between the Owner and Contractor, the Consultant must conspicuously include items such as duration of the contract, mechanism to solve disputes including extra work and additional works, mechanism to assess the causes of delay if there are any, and risk management plans etc.

Consultants shall prepare and approve drawings on time according to a set schedule, and shall monitor the work closely by making inspections at appropriate times.

Consultants shall be flexible enough in evaluating contractor's works so that intuitive compromising to be assured between the cost and the quality.

Owners must make quick decisions to solve any problem that arise during the execution.

4.6 Shortage of site labour and materials

The quality and quantity of labour supply can have major impacts on the progress of road construction projects. Therefore, Contractors shall assign enough number of capable labours on time, and shall motivate them to improve productivity.

Contractors shall draw more emphasis on time delivery of materials to the site, as in many local road projects the works are been held up due to materials shortages.

4.7 Lack of subcontractor's skills / Poor skills and experience of labour

Manpower, at both the technical and the managerial levels, shall have their own knowledge updated by continuous professional development schemes.

Effective project implementation requires competent personnel. This would minimise errors, poor supervision and enhance coordination on sites.

Wherever possible, construction professionals need to have experience and qualifications in Construction Project Management so that they can effectively utilise the project management tools that are available. Contractors shall not take up the job in which they do not have sufficient expertise.

4.8 Construction mistakes and defective work

The mistakes during the construction stage can be due to accidents, inadequate planning, or miscommunication between the parties. Whatever the reason, mistakes can have significant impacts on the project progress while the redoing work involves additional expenses. Therefore, it is worthwhile for Contractors to draw stern emphasis in order to minimise the probable mistakes that arise during the construction stage.

4.9 Poor site conditions

Although natural ground conditions sometimes cannot be thoroughly predictable, a sound preparations and investigations are required before commencement of construction in order to reduce the impact of any unforeseen ground conditions.

5. Conclusions

This study revealed that the local road construction projects experience 56 % - 88 % of average time overrun compared to the original (planned) project duration. The findings further illustrated that the financial problems of the Owner as well as of the Contractor, is the most influencing factor causing delays in road construction projects in Sri Lanka.

6. Recommendations

Based on the findings and discussions of the study, the following recommendations can be suggested in order to mitigate the effects of delays in road construction projects in Sri Lanka.

- Owners and consultants shall exercise good practices in contractor selection process
- Contractors and owners shall perform proper costing, and cost & value engineering principles must be applied at all stages of the project

- Contractors shall draw more emphasis on proper site management and effective communication between the parties
- Contractors shall assign enough number of capable labours on time, and shall draw more emphasis on time delivery of materials to the site
- Contractors shall draw stern emphasis for minimise the probable construction mistakes and for minimise the consequent redoing work
- Weather is something beyond control; but proper work planning by contractors shall ensure to execute most of the works in seasons of clement weather
- Proper scope definition is a must; owners and consultants shall draw more emphasis before initiate a modification in the contract, and however contingency allowances may be incorporated for inevitable variations
- Consultants shall draw constructive approach towards disputes and ambiguities of the contract, and shall prepare and approve drawings and other relevant documents on time according to a set schedule
- Owners and consultants shall make quick decisions to solve any problem that arise during the execution; intuitive compromising shall be assured between the cost and the quality
- Sound preparations and investigations are required before commencement of construction in order to reduce the impact of any unforeseen ground conditions
- Manpower at both the technical and the managerial levels shall have their own knowledge and experience updated by continuous professional development schemes

• Governments shall set up deliberate schemes for capacity building (financial support) of owners and contractors

7. Implications for Future Research and Developments

RSI model, which is the new concept introduced in this study, can be utilised for any kind of Delay Analysis in order to measure the Relative Significances of Delay Factors (Causes of Delay).

The focused area in this research can be broaden up to all the Civil Engineering Projects with the perspectives of Contractors, Consultants, and Owners.

Moreover, similar studies can be performed for the different parts of the world in order to investigate the prevailing trends of construction delay in global context.

Further, a Construction Time Delay Model for Civil Engineering Industry can be developed with the comprehensive investigation of such trends.

References

- 1. Alaghbari, W.A.M., "Factors affecting construction speed of industrialized systems in Malaysia", Master's thesis, University Putra Malaysia, Serdang, 2005.
- Dowdy, S., Wearden, S., "Statistics for Research", Second Edition, John Wiley & Sons, New York, 1985.
- George, S.W., William, C.G., "Statistical Methods", Eighth Edition, Iowa State University Press, 1989.
- Lapin, L.L., "Probability and Statistics for Modern Engineering", Second Edition, Waveland Press Inc., 1998.
- Sekaran, U., "Research methods for business", Second Edition, John Wiley & Sons, New York, 1992.

- Walpole, R.E., Myers, R.H., Myers, S.L., Ye, K., "Probability & Statistics for Engineers & Scientists", Eighth Edition, Pearson Education Inc., 2007.
- Ahmed, S.M., Azhar, S., Kappagntula, P., Gollapudil, D., "Delays in construction: a brief study of the Florida construction industry", Proceedings of the 39th Annual ASC Conference, Clemson University, Clemson, SC, pp 257-266, 2003.
- Al-Moumani, H.A., "Construction delay: a quantitative analysis", International Journal of Project Management, Vol. 18, pp 51-59, 2000.
- Hancher, D.E., Rowings, I.E., "Setting highway construction contract duration", Journal of Construction Engineering and Management, ASCE, Vol. 107 No. 2, pp 169-179, 1981.
- Kometa, S.T., Olomolaiye, P.O., Harris, F.C., "Attributes of UK construction clients influencing project consultants' performance", Construction Management Economics, Vol.12, pp 433-443, 1994.
- Manavazhia, M.R., Adhikarib, D.K., "Material and equipment procurement delays in highway projects in Nepal", International Journal of Project Management, Vol. 20, pp 627-632, 2002.
- Noulmanee, A., Wachirathamrojn, J., Tantichattanont, P., Sittivijan, P., "Internal causes of delays in highway construction projects in Thailand", International Journal of Project Management, Vol. 17, pp 149-159, 1999.
- Sadi, A. A., Sadiq, A., "Causes of delay in large construction projects", International Journal of Project Management, Vol. 24, pp 349-357, 2006.
- 14. NIST/SEMATECH e-Handbook of Statistical Methods, http://www.itl.nist.gov/div898/handboo k/, Visited 9th May 2009.